

SMW15HC001-10 DATA SHEET

WR-15 Directional Waveguide Coupler 10 dB With UG-385/U Flange and H-Plane Coupled Port From 50 GHz to 75 GHz V Band

The SMW15HC001-10 is a millimeter-wave directional waveguide coupler that operates in the frequency range of 50 to 75 GHz (V Band). This V band component offers a nominal coupling level of 10 dB, mean coupling accuracy of +/- 1, coupling flatness of 1.5 dB, and has a maximum VSWR level of 1.2:1. The design is made of gold plated brass copper and incorporates a multi-hole configuration that results in typical directivity of 30 dB. Common applications for this millimeter wave component involve test setups where power reflection measurements are required that might involve power sampling and frequency monitoring with minimal signal loss to the main transmission path. This H plane coupler uses integrated WR-15 waveguide ports with UG 385/U flanges. Fairview offers a complete family of waveguide millimeter wave directional couplers that are in-stock for same day shipment.

Electrical Specifications*

Description	Min	Тур	Max	Units
Frequency Range	50		75	GHz
Directivity		30		dB
Insertion Loss			1.4	dB
Input VSWR			1.2:1	
Secondary Line VSWR			1.2:1	
Nominal Coupling Level		10		dB
Mean Coupling Accuracy			±1	dB
Coupling Flatness			±1.5	dB

^{*} Values at 25°C, sea level

Mechanical Specifications

Size

Length Width/Dia. Height 3.5 in [88.9 mm] 1 in [25.4 mm] 0.83 in [21.08 mm]

Waveguide

Size WR-15
Material Brass Copper
Plating Gold
Color Gold

Flange 1

Interface UG-385/U
Material Brass Copper
Plating Gold
Color Gold

Flange 2

Interface UG-385/U
Material Brass Copper
Plating Gold
Color Gold



Features:

- 10 dB Nominal Coupling Level
- · H-Plane Waveguide Coupler
- 50 GHz to 75 GHz Frequency Range
- Body and Flanges made of Brass Copper
- · Gold Plated Waveguide
- 1.2:1 VSWR

Fairview Microwave 1130 Junction Dr. #100 Allen, TX 75013 Tel: 1-800-715-4396 / (972) 649-6678

Fax: (972) 649-6689 www.fairviewmicrowave.com sales@fairviewmicrowave.com





Flange 3

Interface UG-385/U Material Brass Copper

Plating Gold Color Gold

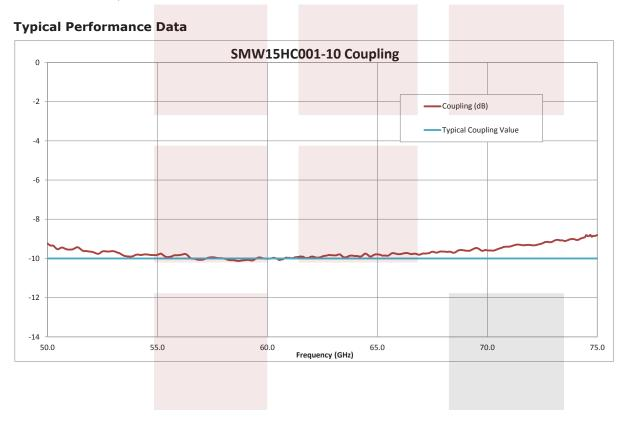
Compliance Certifications (visit www.FairviewMicrowave.com for current document)

RoHS Compliant Ye

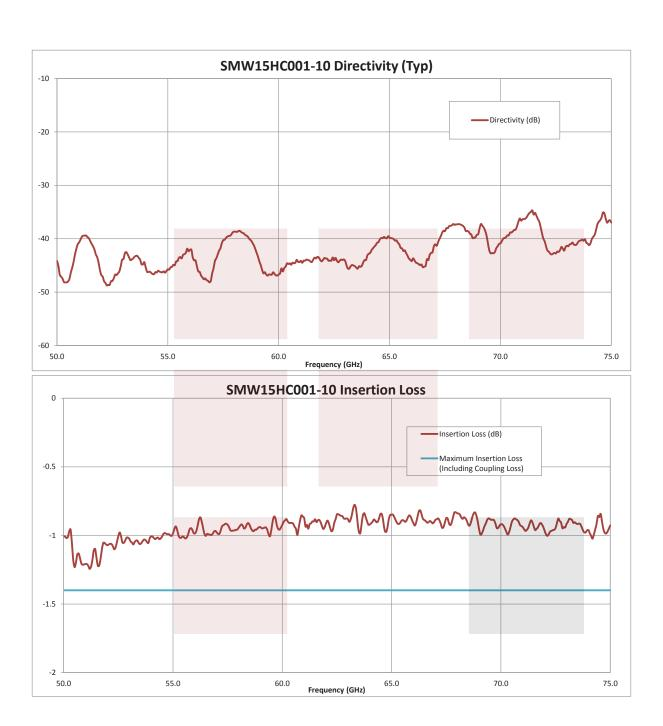
Plotted and Other Data

Notes:

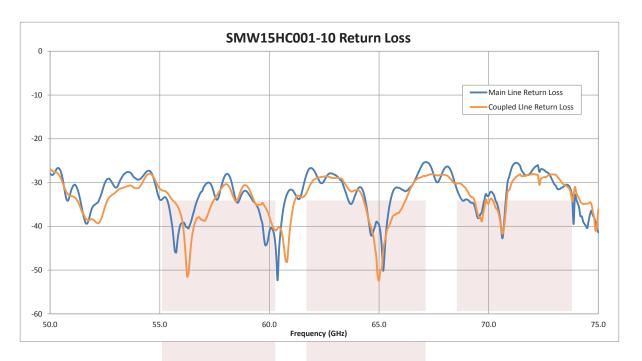
Values at 25 °C, sea level











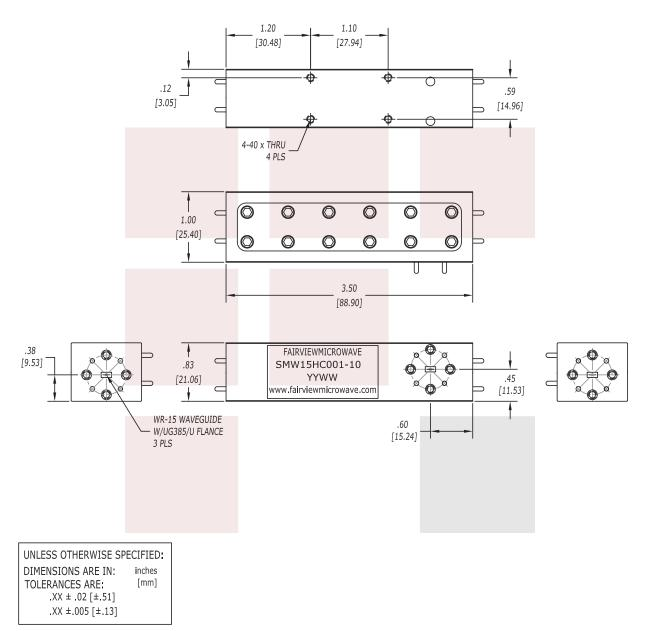
WR-15 Directional Waveguide Coupler 10 dB With UG-385/U Flange and H-Plane Coupled Port From 50 GHz to 75 GHz V Band from Fairview Microwave is in-stock and available to ship same-day. All of our RF/microwave products are available off-the-shelf from our ISO 9001:2008 certified facilities in Allen, Texas. Fairview Microwave is RF on-demand.

For additional information on this product, please click the following link: WR-15 Directional Waveguide Coupler 10 dB With UG-385/U Flange and H-Plane Coupled Port From 50 GHz to 75 GHz V Band SMW15HC001-10

URL: http://www.fairviewmicrowave.com/wr-15-directional-waveguide-coupler-10db-ug-385-h-plane-smw15hc001-10-p. aspx

The information contained in this document is accurate to the best of our knowledge and representative of the part described herein. It may be necessary to make modifications to the part and/or the documentation of the part, in order to implement improvements. Fairview Microwave reserves the right to make such changes as required. Unless otherwise stated, all specifications are nominal. Fairview Microwave does not make any representation or warranty regarding the suitability of the part described herein for any particular purpose, and Fairview Microwave does not assume any liability arising out of the use of any part or documentation.





 $\ensuremath{^{*}}$ THESE DIMENSIONS AND TOLERANCES SUPERSEDE NOTE $\ensuremath{^{\#1}}$ ON TITLE BLOCK.

FAIRVIEW MICROWAVE INC. ALLEN, TX 75013 WWW.FAIRVIEWMICROWAVE.COM	NOTES: 1. UNLESS OTHERWISE SPECIFIED ALL DIMENSIONS ARE NOMINAL. 2. ALL SPECIFICATIONS ARE SUBJECT TO CHANGE WITHOUT NOTICE AT ANY TIME. 3. DIMENSIONS ARE IN INCHES [mm].							
WR-15 Directional Waveguide Coupler 10 dB With UG-385/U Flange and H-Plane Coupled Port From 50 GHz to 75 GHz V Band	SMW15HC001-10				CAGE CODE 3FKR5			
	CAD FILE	041615	SHEET	SCAL	E N/A	SIZE A	2233	