

# **FMWAN1039 DATA SHEET**

## Conical Gain Horn Waveguide Antenna, WR-15, 58 GHz to 68 GHz, UG-385/U Round Cover Flange, 20 dBi Nominal Gain

Waveguide conical gain horn antennas are used in a wide variety of applications due to their high power handling capability, low loss, high directivity, and near constant electrical performance across a broad bandwidth. Fairview Microwave's FMWAN1039 WR-15 waveguide conical gain horn antenna operating from 58 GHz to 68 GHz with a nominal 20 dBi gain is part of our full line of RF components available for same-day shipping. This Fairview Microwave circular horn antenna has a gold plated brass body and a precision tolerance UG-385/U round cover flange. The FMWAN1039 WR-15 waveguide conical gain horn antenna offers low gain variation across its operating frequency.

### Configuration

Design WR-15 Conical Gain Horn

Pattern Directional Polarization Linear

#### **Electrical Specifications**

Description	Min	Тур	Max	Units
Frequency Range	58		68	GHz
Nominal Gain		20		dBi
Horizontal 3dB Beam Width	า	20		Deg
Vertical 3dB Beam Width		16		Deg
VSWR		1.15:1		

#### **Mechanical Specifications**

Size

Lenath 3.26 in [82.8 mm] Width/Diameter 0.864 in [21.95 mm] Height 0.864 in [21.95 mm] Weight 0.099 lbs [44.91 g]

**Waveguide Interface** 

Waveguide Size WR-15 Flange Type Round Cover Flange Designation UG-385/U Body Material and Plating Brass, Gold

**Compliance Certifications** (see product page for current document)

#### **Plotted and Other Data**

Notes:



#### Features:

- Circular Waveguide Interface
- 58 GHz to 68 GHz
- 20 dBi Nominal Gain
- UG-385/U Round Cover Flange

## **Applications:**

- Antenna Measurements
- Wireless Communication
- Laboratory Use
- Microwave Radio Systems

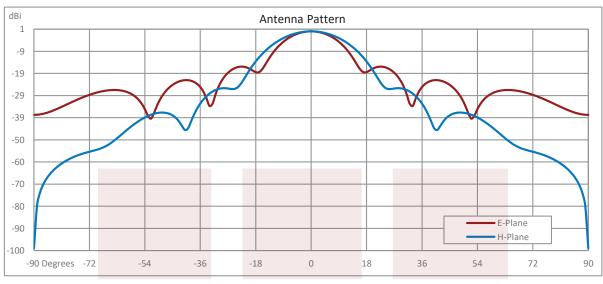
Fairview Microwave 301 Leora Ln., Suite 100 Lewisville, TX 75056 Tel: 1-800-715-4396 / (972) 649-6678 Fax: (972) 649-6689 www.fairviewmicrowave.com

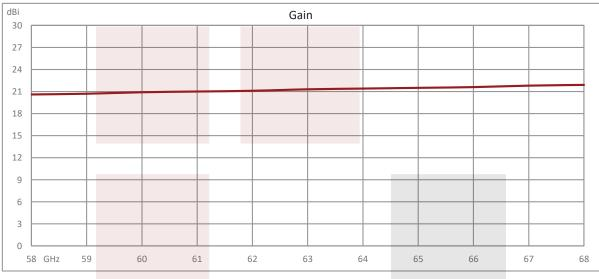
sales@fairviewmicrowave.com





#### **Typical Performance Data**





Conical Gain Horn Waveguide Antenna, WR-15, 58 GHz to 68 GHz, UG-385/U Round Cover Flange, 20 dBi Nominal Gain from Fairview Microwave is in-stock and available to ship same-day. All of our RF/microwave products are available off-the-shelf from our ISO 9001:2008 certified facilities in Allen, Texas. Fairview Microwave is RF on-demand.

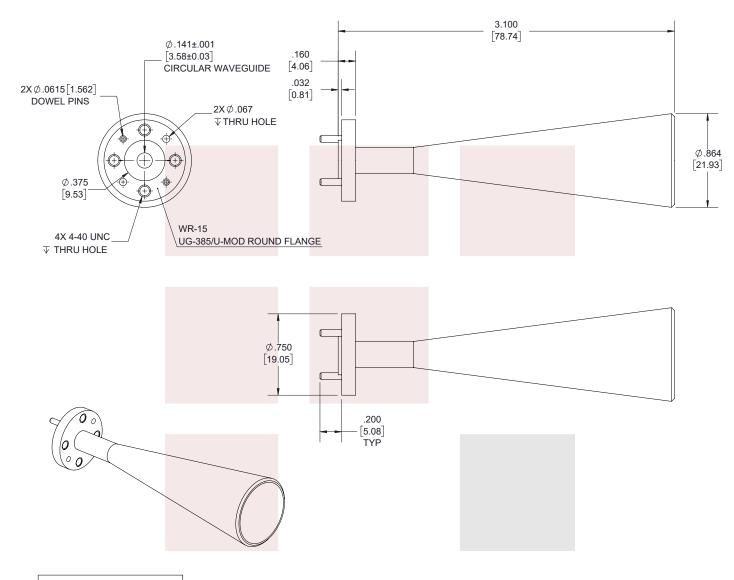
For additional information on this product, please click the following link: Conical Gain Horn Waveguide Antenna, WR-15, 58 GHz to 68 GHz, UG-385/U Round Cover Flange, 20 dBi Nominal Gain FMWAN1039

URL: https://www.fairviewmicrowave.com/wr-15-waveguide-standard-gain-horn-20-dbi-ug-385-fmwan1039-p.aspx

The information contained in this document is accurate to the best of our knowledge and representative of the part described herein. It may be necessary to make modifications to the part and/or the documentation of the part, in order to implement improvements. Fairview Microwave reserves the right to make such changes as required. Unless otherwise stated, all specifications are nominal. Fairview Microwave does not make any representation or warranty regarding the suitability of the part described herein for any particular purpose, and Fairview Microwave does not assume any liability arising out of the use of any part or documentation.







STANDARD TOLERANCES

.X ±0.2 .XX ±0.01 .XXX ±0.005

\*STANDARD TOLERANCES APPLY ONLY TO DIMENSIONS IN INCHES

Fairview Microwave	NOTES:  1. UNLESS OTHERWISE SPECIFIED ALL DIMENSIONS ARE NOMINAL.  2. ALL SPECIFICATIONS ARE SUBJECT TO CHANGE WITHOUT NOTICE AT ANY TIME.  3. DIMENSIONS ARE IN INCHES [mm].						
TITLE	DWG NO FMWAN1039			CAGE CODE 3FKR5			
Conical Gain Horn Waveguide Antenna, WR-15, 58 GHz to 68 GHz, UG-385/U Round Cover Flange, 20 dBi Nominal Gain	CAD FILE 02/22/19	SHEET 1 OF 1	SCALE	E N/A	SIZE A	7361	