



# BNC Male Connector Crimp/Solder Attachment for RG55, RG141, RG142, RG223, RG400 Cable

BNC male connector with crimp/solder attachment for RG55, RG141, RG142, RG223 and RG400, part number FMCN1567, from Fairview Microwave is instock and ships same day. This BNC male connector operates up to a maximum frequency of 4 GHz and offers good VSWR of 1.3:1.

Fairview's BNC male connector FMCN1567 datasheet specifications and outline drawing are shown in this PDF below. Our extensive offering of RF, microwave and millimeter wave connectors allows designers to configure and customize their signal connections however they like. From providing an I/O for a board design to creating a custom cable assembly configuration, Fairview Microwave has a connector solution to meet your needs. Fairview Microwave also has the expertise to build your custom cable assemblies for you and ship them same-day.

#### **Electrical Specifications**

Description	Min	Тур	Max	Units		
Frequency Range	DC		4	GHz		
VSWR			1.3:1			
Operating Voltage (AC)			500	Vrms		

#### **Mechanical Specifications**

**Size** Length Width/Dia.

1.13 in [28.7 mm] 0.571 in [14.50 mm]

#### **Material Specifications**

=		
Description	Material	Plating
Contact	Brass	Gold 30 µin minimum
Insulation	PTFE	
Body	Brass	Nickel 100 µin minimum
Coupling Nut	Brass	Nickel 100 µin minimum
Crimp Sleeve	Brass	Nickel

## **Environmental Specifications Temperature**

Operating Range

-65 to +165 deg C

**Compliance Certifications** (see product page for current document)

#### **Plotted and Other Data**

Notes:



### **Configuration:**

- BNC Male Connector
- MIL-STD-348A
- 50 Ohms
- Straight Body Geometry
- RG55, RG141, RG142, RG223, RG400 Interface Type
- Crimp/Solder Attachment

#### Features:

- Operating Frequency of 4 GHz Max.
- Good VSWR of 1.3:1
- · Gold Plated Brass Contact
- 30 µin minimum contact plating

### **Applications:**

- General Purpose Test
- Custom Cable Assemblies

Fairview Microwave 301 Leora Ln., Suite 100 Lewisville, TX 75056 Tel: 1-800-715-4396 / (972) 649-6678 Fax: (972) 649-6689 www.fairviewmicrowave.com sales@fairviewmicrowave.com






BNC Male Connector Crimp/Solder Attachment for RG55, RG141, RG142, RG223, RG400 Cable from Fairview Microwave is in-stock and available to ship same-day. All of our RF/microwave products are available off-the-shelf from our ISO 9001:2008 certified facilities in Allen, Texas. Fairview Microwave is RF on-demand.

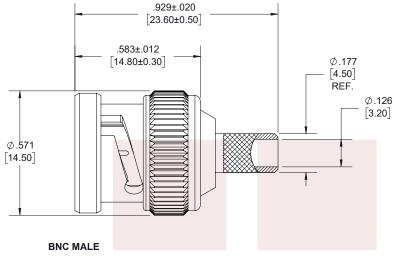
For additional information on this product, please click the following link: BNC Male Connector Crimp/Solder Attachment for RG55, RG141, RG142, RG223, RG400 Cable FMCN1567

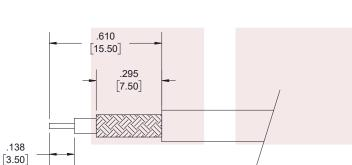
URL: https://www.fairviewmicrowave.com/bnc-male-rg55-rg141-rg142-rg223-rg400-connector-fmcn1567-p.aspx

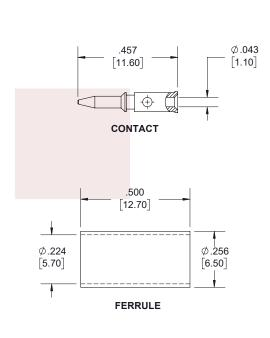












#### STRIPPING DIMENSIONS

#### NOTES:

- 1. CABLE ATTACHMENT:
  - OUTER: CRIMP.
  - INNER: SOLDER/CRIMP.
- 2. CRIMP SIZE REQUIRED:
  - FERRULE: .221 [5.60] HEX. CRIMP TOOL.
  - CONTACT: .071 [1.80] HEX. CRIMP TOOL.

#### STANDARD TOLERANCES

.X ±0.2 .XX ±0.01 .XXX ±0.005

\*STANDARD TOLERANCES APPLY ONLY TO DIMENSIONS IN INCHES

Fairview Microwave		NOTES:  1. UNLESS OTHERWISE SPECIFIED ALL DIMENSIONS ARE NOMINAL.  2. ALL SPECIFICATIONS ARE SUBJECT TO CHANGE WITHOUT NOTICE AT ANY TIME.							
an INFINIT <sup>®</sup> brand	3. DIMENSIONS ARE IN INCHES [mm].								
BNC Male Connector Crimp/Solder Attachment for	DWG NO FMCN1567				CAGE CODE 3FKR5				
RG55, RG141, RG142, RG223, RG400 Cable	CAD FILE	06/17/19	SHEET	1 OF 1	SCAL	E N/A	SIZE A	7361	