

# FMCN1512 DATA SHEET

## 2.92mm Female PCB Connector End Launch Clamp/ Solder (Captive Contact) Attachment Removable End Launch, Standard Profile

2.92mm jack removable end launch PCB connector, part number FMCN1512, from Fairview Microwave is in-stock and ships same day. This 2.92mm solderless edge launch connector operates to a maximum frequency of 40 GHz and offers outstanding VSWR of 1.4:1. The clamp-on installation does not require soldering, allowing the connector to be easily reused on multiple chip evaluations, SERDES or millimeter wave developments.

Fairview's 2.92mm solderless end launch PCB connector FMCN1512 datasheet specifications and outline drawing are shown in this PDF below. Our extensive offering of RF, microwave and millimeter wave connectors allows designers to configure and customize their signal connections however they like. From delivering increased data rates, signal integrity, or test fixtures, Fairview Microwave has the right PCB edge launch connector solutions to meet your needs. Fairview Microwave also has the expertise to build your custom cable assemblies for you and ship them same-day.

### **Electrical Specifications**

Description	Min	Тур	Max	Units
Frequency Range	DC		40	GHz
VSWR			1.4:1	
Insertion Loss			0.38	dB
Operating Voltage (AC)			400	Vrms

**Electrical Specification Notes:** 

Actual VSWR performance is largely dependent on circuit board design. For optimal results, the connector and circuit launch geometry should be modeled using Electromagnetic Simulation tools.

#### **Mechanical Specifications**

Size	
Length	
Width/Dia.	
Height	

0.742 in [18.85 mm] 0.5 in [12.70 mm] 0.5 in [12.7 mm]

Weight 0.031 lbs [14.06 g]

### **Material Specifications**

Description	Material	Plating	
Contact	Beryllium Copper	Gold	
Insulation	PEI		
Outer Conductor	Passivated Stainless Steel		
Body	Passivated Stainless Steel		

Mechanical Specification Notes: Launch Pin is Gold Plated Beryllium Copper



## **Configuration:**

- 2.92mm Female Connector
- 50 Ohms
- Straight Body Geometry
- End Launch Interface Type
- Clamp/Solder (Captive Contact)
   Attachment

### **Features:**

- Operating Frequency of 40 GHz Max.
- Good VSWR of 1.4:1
- Gold Plated Beryllium Copper Contact
- Solder or Solderless PCB Contact
- M1.6x0.35 Mounting Screws
- Reusable end launch installation

## **Applications:**

- General Purpose Test
- PCB Applications
- Signal Integrity Measurement
- Coplanar Edge Launches
- Chip Evaluations
- 28 Gbps SERDES
- End Launch Test Fixtures
- Substrate Measurements

Fairview Microwave 301 Leora Ln., Suite 100 Lewisville, TX 75056 Tel: 1-800-715-4396 / (972) 649-6678 Fax: (972) 649-6689

www.fairviewmicrowave.com sales@fairviewmicrowave.com





## **Environmental Specifications**

Temperature

Operating Range

-40 to +125 deg C

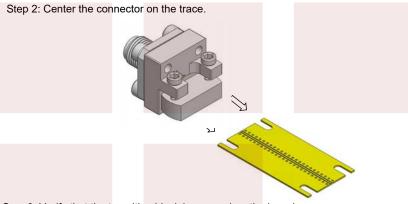
#### **Compliance Certifications** (see product page for current document)

#### **Plotted and Other Data**

Notes:

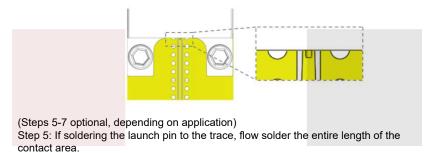
#### **Assembly Instruction**

Step 1: Mount the end launch connector in the desired position on the board.



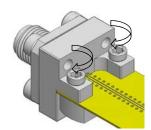
Step 3: Verify that the transition block is secured on the board.

Step 4: Tighten the M1.6-0.35 mounting screws to the boards suggested torque or until the connectors is secure.



Step 6: To avoid performance mistakes, remove excess solder.

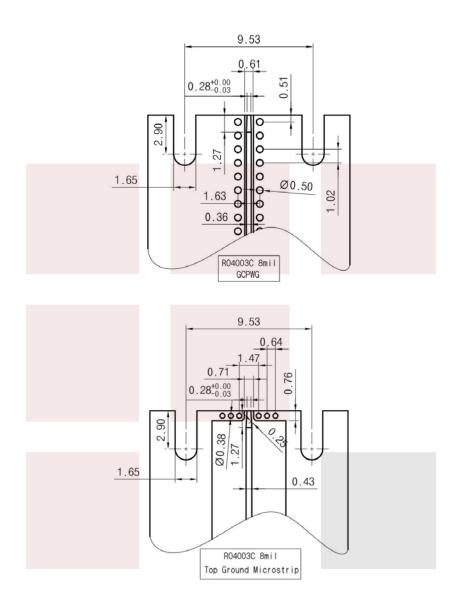
Step 7: Clean any residue from around the solder joint.







### Recommended PCB Cutouts







### **Typical Performance Data**





Measurement is for two connectors with 1.0 inch (25.4mm) length of substrate





2.92mm Female PCB Connector End Launch Clamp/Solder (Captive Contact) Attachment Removable End Launch, Standard Profile from Fairview Microwave is in-stock and available to ship same-day. All of our RF/microwave products are available off-the-shelf from our ISO 9001:2008 certified facilities in Allen, Texas. Fairview Microwave is RF on-demand.

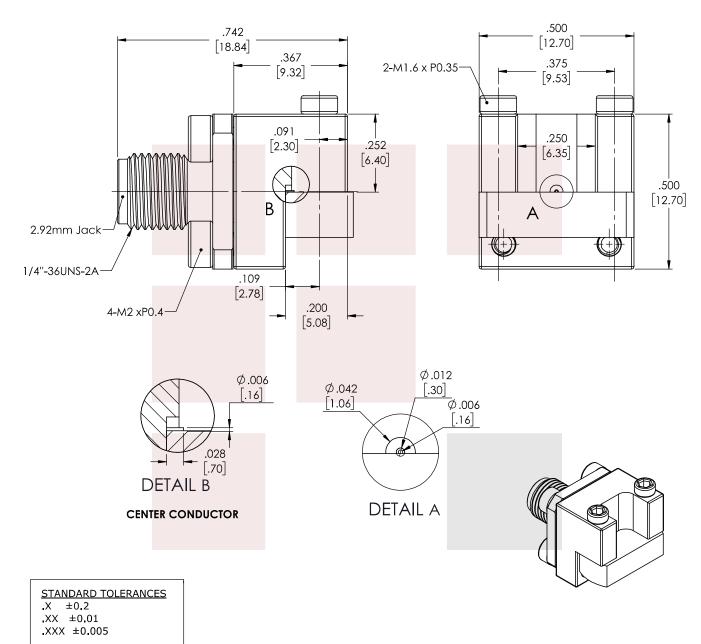
For additional information on this product, please click the following link: 2.92mm Female PCB Connector End Launch Clamp/ Solder (Captive Contact) Attachment Removable End Launch, Standard Profile FMCN1512

URL: https://www.fairviewmicrowave.com/2.92mm-female-end-launch-pcb-connector-fmcn1512-p.aspx









\*STANDARD TOLERANCES APPLY ONLY TO DIMENSIONS IN INCHES

FAIRVIEW MICROWAVE INC.

ALLEN, TX 75013 WWW.FAIRVIEWMICROWAVE.COM

TITLE

2.92mm Female PCB Connector End Launch Clamp/
Solder (Captive Contact) Attachment Removable End
Launch, Standard Profile

CAD FILE 09/12/18 SHEET

NOTES:

1. UNLESS OTHERWISE SPECIFIED ALL DIMENSIONS ARE NOMINAL.

2. ALL SPECIFICATIONS ARE SUBJECT TO CHANGE WITHOUT NOTICE AT ANY TIME.

3. DIMENSIONS ARE IN INCHES [mm].

DWG NO
FMCN1512

CAGE CODE
3FKR5

CAD FILE 09/12/18 SHEET

SCALE N/A SIZE A CN2245