

# N Male to BNC Male Cable LMR-400-UF Coax with Times Microwave Connectors

The type N male to BNC male cable using LMR-400-UF coax, part number FMCA1837, from Fairview Microwave is in-stock and ships same day. This Fairview type N to BNC cable assembly has a male to male gender configuration with 50 ohm flexible LMR-400-UF coax. Fairview Microwave's flexible RF cable assemblies are ideal for applications where tight bends and continual flexure are required. The FMCA1837 type N male to BNC male cable assembly operates to 4 GHz.

Custom versions of most RF cable assemblies can be built and shipped same day. Custom cable assembly lengths can be obtained by specifying the desired length on the web site at time of order or by contacting a sales representative. Other RF cable assembly value added services including connector orientation or clocking, heat shrink booting and labeling are also available. RF testing can also be performed to document the electrical performance of your cable assembly.

### **Electrical Specifications**

•						
Description	Min	Т	Тур Мах		ι	Inits
Frequency Range	DC		_	4		GHz
VSWR				1.5:1		
Velocity of Propagation		8	35			%
RF Shielding	90					dB
Capacitance		23.9	[78.41]		pF/f	t [pF/m]
Inductance		0.06	[0.2]		uH/f	t [uH/m]
DC Resistance Inner Cor	nductor	1.07	[3.51]		Ω/100	0ft [Ω/Km]
DC Resistance Outer Conductor		1.65	[5.41]		Ω/100	0ft [Ω/Km]

Performance	by Frequency	
-------------	--------------	--

Description	F1	F2	F3	F4	F5	Units
Frequency	0.1	0.25	0.5	1	4	GHz
Insertion Loss (Max.)	0.01	0.02	0.03	0.05	0.1	dB/ft
	0.03	0.07	0.1	0.16	0.33	dB/m

Electrical Specification Notes:

Insertion Loss does not include the loss of the connectors. Insertion Loss is estimated as 0.1\*SQRT(FGHz) dB for the BNC connector and 0.1 dB for the N connector.

## **Mechanical Specifications**

Cable Assembly	
Diameter	

Weight

#### Cable

Cable Type Impedance Inner Conductor Type Inner Conductor Material and Plating Dielectric Type 0.8125 in [20.64 mm] 0.252 lbs [114.31 g]

LMR-400-UF 50 Ohms Stranded Copper PE (F)



**FMCA1837** 

**DATA SHEET** 

# **Configuration:**

- N Male
- BNC Male
- LMR-400-UF

## **Features:**

- Max Frequency 4 GHz
- Shielding Effectivity > 90 dB
- 85% Phase Velocity
- PE Jacket

## **Applications:**

- General Purpose
- Laboratory Use

Fairview Microwave 301 Leora Ln., Suite 100 Lewisville, TX 75056 Tel: 1-800-715-4396 / (972) 649-6678 Fax: (972) 649-6689 www.fairviewmicrowave.com sales@fairviewmicrowave.com an INFINIT<sup>®</sup> brand



Number of Shields Shield Layer 1 Shield Layer 2 Jacket Material Jacket Diameter

1 Tinned Copper Aluminum Tape PE, Black 0.405 in [10.29 mm]

### Connectors

Description	Connector 1	Connector 2		
Туре	N Male	BNC Male		
Impedance	50 Ohms	50 Ohms		
Contact Material & Plating	Brass, Gold	Brass, Nickel		
Contact Plating Spec.	50µ″ Min			
Dielectric Type	Teflon	Teflon		
Body Material & Plating	Brass, Tri-Metal	Brass, Nickel		
Coupling Nut Material & Pla	ating Brass, Tri-Metal	Brass, Nickel		
Hex Size	13/16 inch			

Mechanical Specification Notes:

\*All cable assemblies have a length tolerance of 1.5% or  $\pm$  3/8", whichever is greater.

## **Environmental Specifications**

**Temperature** Operating Range

-40 to +85 deg C

**Compliance Certifications** (see product page for current document)

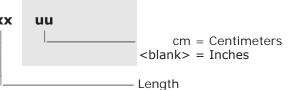
# Plotted and Other Data

Notes:

### How to Order

Part Number Configuration:

FMCA1837 - xx



Example: FMCA1837-12 = 12 inches long cable FMCA1837-100cm = 100 cm long cable

301 Leora Ln., Suite 100, Lewisville, TX 75056 | Tel: 1-800-715-4396 / (972) 649-6678 / Fax: (972) 649-6689






N Male to BNC Male Cable LMR-400-UF Coax with Times Microwave Connectors from Fairview Microwave has same day shipment for domestic and International orders. Our RF, microwave and fiber optic products maintain a 99% availability and are part of the broadest selection in the industry.

Click the following link to obtain additional part information: N Male to BNC Male Cable LMR-400-UF Coax with Times Microwave Connectors FMCA1837

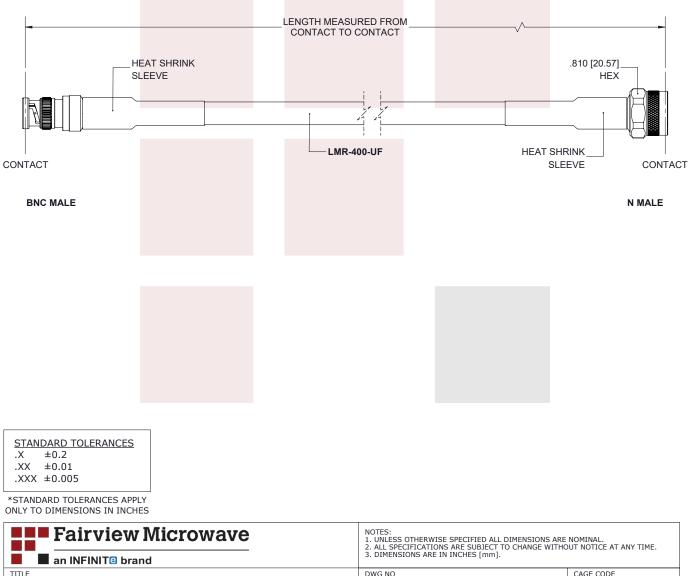
URL: https://www.fairviewmicrowave.com/n-male-bnc-male-cable-Imr400uf-coax-fmca1837-p.aspx



301 Leora Ln., Suite 100, Lewisville, TX 75056 | Tel: 1-800-715-4396 / (972) 649-6678 / Fax: (972) 649-6689







N Male to BNC Male Cable LMR-400-UF Coax with Times Microwave Connectors

<ol> <li>UNLESS OTHERWISE SPECIFIED ALL DIMENSIONS ARE NOMINAL.</li> <li>ALL SPECIFICATIONS ARE SUBJECT TO CHANGE WITHOUT NOTICE AT ANY TIME.</li> <li>DIMENSIONS ARE IN INCHES [mm].</li> </ol>								
DWG NO FMCA1837					CAGE CODE 3FKR5			
CAD FILE	10/03/19	SHEET	1 OF 1	SCALE N/A		SIZE A	7361	

301 Leora Ln., Suite 100, Lewisville, TX 75056 | Tel: 1-800-715-4396 / (972) 649-6678 / Fax: (972) 649-6689