



Low PIM 4.3-10 Male to RA QMA Male Plenum Cable SPP-250-LLPL Coax with LF Solder

The 4.3-10 male to RA QMA male cable using SPP-250-LLPL coax, part number FMCA1801, from Fairview Microwave is in-stock and ships same day. This Fairview 4.3-10 to QMA cable assembly has a male to male gender configuration with 50 ohm corrugated SPP-250-LLPL coax. Fairview Microwave's corrugated RF cable assemblies are ideal for applications where durability and high power are needed. Our low PIM design offers excellent passive intermodulation performance with PIM levels better than -145 dBc. The FMCA1801 4.3-10 male to QMA male cable assembly operates to 5.8 GHz. The right angle QMA interface on the SPP-250-LLPL cable allows for easier connections in tight spaces.

Custom versions of most RF cable assemblies can be built and shipped same day. Custom cable assembly lengths can be obtained by specifying the desired length on the web site at time of order or by contacting a sales representative. Other RF cable assembly value added services including connector orientation or clocking, heat shrink booting and labeling are also available. RF testing can also be performed to document the electrical performance of your cable assembly.

Electrical Specifications

Description	Min	Т	ур	Max	Units
Frequency Range	DC			5.8	GHz
VSWR				1.4:1	
Velocity of Propagation		7	76		%
RF Shielding	100				dB
Passive Intermodulation				-145	dBc

Capacitance		27 [88.58]	pF/ft [pF/m]
Inductance		0.067 [0.22]	uH/ft [uH/m]
DC Resistance Inner Cor	nductor	3 [9.84]	Ω/1000ft [Ω/Km]

Performance by Frequency

Description	F1	F2	F3	F4	F5	Units
Frequency	0.45	0.7	1	2.5	5.8	GHz
Insertion Loss (Max	a.) 0.038	0.048	0.057	0.094	0.148	dB/ft
	0.12	0.16	0.19	0.31	0.49	dB/m

Electrical Specification Notes:

Insertion loss does not include the loss of the connectors. Insertion loss is estimated as 0.04*SQRT(FGHz) dB per connector.

Mechanical Specifications

Cable Assembly

Length* 0 in [0 mm]

Cable

Cable Type SPP-250-LLPL Impedance 50 Ohms Inner Conductor Type Solid



Configuration:

- 4.3-10 Male
- QMA Male Right Angle
- SPP-250-LLPL

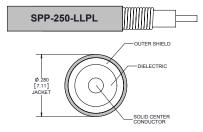
Features:

- Max Frequency 5.8 GHz
- Low PIM: -145 dBc Max
- Shielding Effectivity > 100 dB
- 76% Phase Velocity
- FEP Jacket
- IP67 (Mated)
- Low Loss with Excellent VSWR
- PIM Test Results Marked on Each Cable
- UL910 Plenum Rated Cable
- Extremely Flexible and Lightweight

Applications:

- General Purpose
- Laboratory Use
- Low PIM Applications
- DAS
- Mobile Networks
- In-Building Wireless
- Small Cells
- PIM Testing

Cable Diagram:



Fairview Microwave 301 Leora Ln., Suite 100 Lewisville, TX 75056 Tel: 1-800-715-4396 / (972) 649-6678

Fax: (972) 649-6689 www.fairviewmicrowave.com sales@fairviewmicrowave.com





Inner Conductor Material and Plating

Dielectric Type Number of Shields

Outer Conductor Material and Plating

Jacket Material

Jacket Diameter

Copper PTFE 1 Copper

FEP, Blue

0.28 in [7.11 mm]

One Time Minimum Bend Radius

Bending Moment

1.25 in [31.75 mm] 0.8 lbs-ft [1.08 N-m]

Connectors

Description	Connector 1	Connector 2	
Туре	4.3-10 Male	QMA Male	
Impedance	50 Ohms	50 Ohms	
Contact Material & Plating	Brass, Silver	Brass, Silver	
Dielectric Type	PTFE	PTFE	
Outer Cond Material & Plati	ng	Phosphor Bronze, Tri-Metal	
Body Material & Plating	Brass, Tri-Metal	Brass, Tri-Metal	
Coupling Nut Material & Pla	ting Brass, Tri-Metal	Brass, Tri-Metal	

Environmental Specifications

Temperature

Operating Range

-55 to +165 deg C

Compliance Certifications (see product page for current document)

Plotted and Other Data

Notes:

How to Order

Part Number Configuration:

FMCA1801 - xx uu | cm = Centimeters | chlank> = Inches | Length

Example: FMCA1801-12 = 12 inches long cable

FMCA1801-100cm = 100 cm long cable

301 Leora Ln., Suite 100, Lewisville, TX 75056 | Tel: 1-800-715-4396 / (972) 649-6678 / Fax: (972) 649-6689

Copyright © 2020 REV 1.0 Page 2 of 4






Low PIM 4.3-10 Male to RA QMA Male Plenum Cable SPP-250-LLPL Coax with LF Solder from Fairview Microwave has same day shipment for domestic and International orders. Our RF, microwave and millimeter wave products maintain a 99% availability and are part of the broadest selection in the industry.

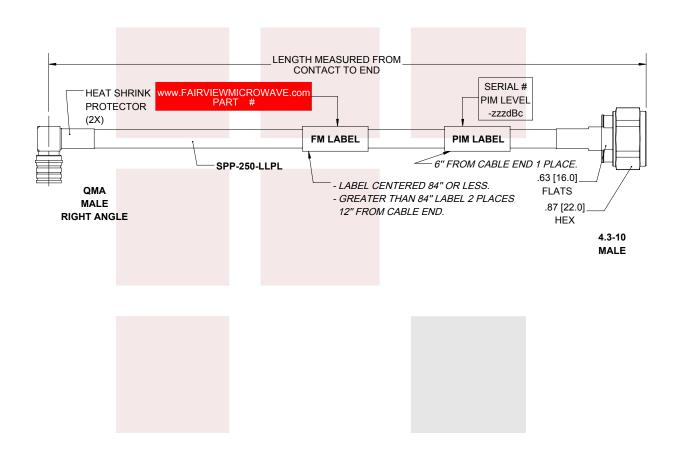
Click the following link to obtain additional part information: Low PIM 4.3-10 Male to RA QMA Male Plenum Cable SPP-250-LLPL Coax with LF Solder FMCA1801

URL: https://www.fairviewmicrowave.com/4.3-10-male-ra-qma-male-cable-spp250llpl-coax-fmca1801-p.aspx









STANDARD TOLERANCES

.X ±0.2 .XX ±0.01 .XXX ±0.005

*STANDARD TOLERANCES APPLY ONLY TO DIMENSIONS IN INCHES

Fairview Microwave	NOTES: 1. UNLESS OTHERWISE SPECIFIED ALL DIMENSIONS ARE NOMINAL. 2. ALL SPECIFICATIONS ARE SUBJECT TO CHANGE WITHOUT NOTICE AT ANY TIME. 3. DIMENSIONS ARE IN INCHES [mm].					
Low PIM 4.3-10 Male to RA QMA Male Plenum Cable SPP-250-LLPL Coax with LF Solder	DWG NO FMCA1801			CAGE CODE 3FKR5		
	CAD FILE 12/27/18	SHEET 1 OF 1	SCAL	E N/A	SIZE A	CN2379