

# FMCA2041 DATA SHEET

# Outdoor Rated Low PIM N Male to N Male Cable SPO-500 Coax Using Times Microwave Parts

The type N male to type N male cable using SPO-500 coax, part number FMCA2041, from Fairview Microwave is in-stock and ships same day. This Fairview type N to type N cable assembly has a male to male gender configuration with 50 ohm corrugated SPO-500 coax. Fairview Microwave's corrugated RF cable assemblies are ideal for applications where durability and high power are needed. Our low PIM design offers excellent passive intermodulation performance with PIM levels better than -160 dBc. The FMCA2041 type N male to type N male cable assembly operates to 6 GHz. Times Microwave cable is used in each assembly and TMS components are used to form connections with the super flexible low PIM cable. These cable assemblies are expertly built to satisfy your specific need with high quality Times Microwave Systems manufactured parts.

Custom versions of most RF cable assemblies can be built and shipped same day. Custom cable assembly lengths can be obtained by specifying the desired length on the web site at time of order or by contacting a sales representative. Other RF cable assembly value added services including connector orientation or clocking, heat shrink booting and labeling are also available. RF testing can also be performed to document the electrical performance of your cable assembly.

# **Electrical Specifications**

Description	Min	Ту	p	Max	U	Inits
Frequency Range	DC			6		GHz
VSWR				1.4:1		
Velocity of Propagation		8	3			%
Passive Intermodulation		-16	65	-160		dBc
Capacitance		24 [78.74]		pF/fl	[pF/m]	

#### **Performance by Frequency**

Description	F1	F2	F3	F4	F5	Units
Frequency	0.5	1	2	6		GHz
Insertion Loss (Max	.) 0.024	0.035	0.051	0.096		dB/ft
	0.08	0.11	0.17	0.31		dB/m

**Electrical Specification Notes:** 

PIM test results vary between cables

Insertion Loss does not include the loss of the connectors. Insertion Loss is estimated as 0.1\*SQRT(FGHz) dB per connector.

#### **Mechanical Specifications**

#### **Cable Assembly**

Length\* 0 in [0 mm]

**Cable** 

Cable TypeSPO-500Impedance50 OhmsInner Conductor TypeSolid

Inner Conductor Material and Plating Copper Clad Aluminum



# **Configuration:**

- N Male
- TC-500-NM-LP
- N Male
- TC-500-NM-LP
- SPO-500

#### **Features:**

- Max Frequency 6 GHz
- Low PIM: -160 dBc Max
- 83% Phase Velocity
- PE Jacket
- 100% Tested with PIM Test Results Marked on Cable
- Lightweight and Extremely Flexible
- Low Loss with Excellent VSWR
- IP67 (when mated)
- Using Times Microwave Components

# **Applications:**

- General Purpose
- Laboratory Use
- Low PIM Applications
- Distributed Antenna Systems (DAS)
- Multi-Carrier Communication Systems
- PIM Testing

# Cable Diagram:

Fairview Microwave 301 Leora Ln., Suite 100 Lewisville, TX 75056 Tel: 1-800-715-4396 / (972) 649-6678 Fax: (972) 649-6689 www.fairviewmicrowave.com sales@fairviewmicrowave.com





Dielectric Type Foam PE Number of Shields 1

Shield Layer 1 Helically Corrugated Copper Tube

Outer Conductor Material and Plating Copper Jacket Material PE, Black

Jacket Diameter 0.53 in [13.46 mm]

One Time Minimum Bend Radius 2.25 in [57.15 mm]

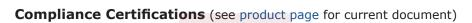
#### **Connectors**

Description	Connector 1	Connector 2
Туре	N Male	N Male
Impedance	50 Ohms	50 Ohms
Contact Material & Plating	Brass, Silver	Brass, Silver
Contact Plating Spec.	200 μin	200 μin
Dielectric Type	PTFE	PTFE
Body Material & Plating	Brass, Tri-Metal	Brass, Tri-Metal
Body Plating Spec.	80 μin	80 μin
Coupling Nut Material & Pla	ting Brass, Tri-Metal	Brass, Tri-Metal
Coupling Nut Plating Spec.	80 μin	80 μin
Torque	10 in-lbs 1.13 Nm	10 in-lbs 1.13 Nm

# **Environmental Specifications**

**Temperature** 

Operating Range -55 to +200 deg C Storage Range -55 to +200 deg C




#### **Plotted and Other Data**

Notes:

• Values at 25°C, sea level.

#### **How to Order**

Part Number Configuration:



Example: FMCA2041-12 = 12 inches long cable

FMCA2041-100cm = 100 cm long cable

301 Leora Ln., Suite 100, Lewisville, TX 75056 | Tel: 1-800-715-4396 / (972) 649-6678 / Fax: (972) 649-6689

Copyright © 2020 REV 1.1

REV 1.1 Page 2 of 4





Outdoor Rated Low PIM N Male to N Male Cable SPO-500 Coax Using Times Microwave Parts from Fairview Microwave has same day shipment for domestic and International orders. Our RF, microwave and millimeter wave products maintain a 99% availability and are part of the broadest selection in the industry.

Click the following link to obtain additional part information: Outdoor Rated Low PIM N Male to N Male Cable SPO-500 Coax Using Times Microwave Parts FMCA2041

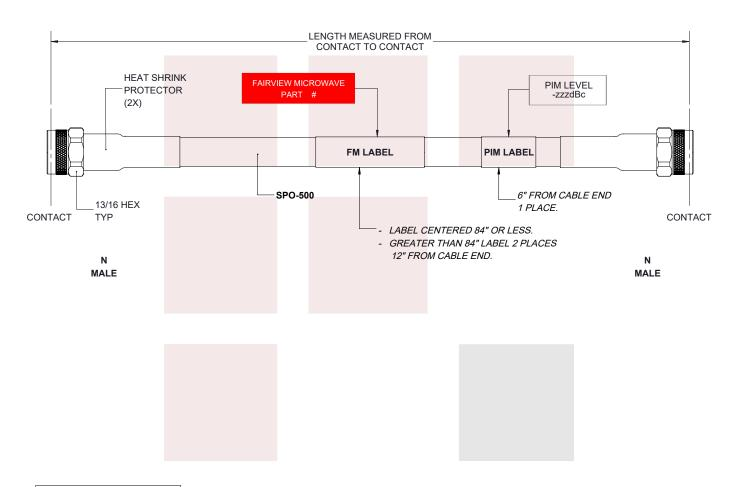
URL: https://www.fairviewmicrowave.com/low-pim-n-male-n-male-cable-spo500-coax-fmca2041-p.aspx



301 Leora Ln., Suite 100, Lewisville, TX 75056 | Tel: 1-800-715-4396 / (972) 649-6678 / Fax: (972) 649-6689







STANDARD TOLERANCES

.X ±0.2 .XX ±0.01 .XXX ±0.005

\*STANDARD TOLERANCES APPLY ONLY TO DIMENSIONS IN INCHES

Fairview Microwave	NOTES:  1. UNLESS OTHERWISE SPECIFIED ALL DIMENSIONS ARE NOMINAL.  2. ALL SPECIFICATIONS ARE SUBJECT TO CHANGE WITHOUT NOTICE AT ANY TIME.  3. DIMENSIONS ARE IN INCHES [mm].					
TITLE	DWG NO FMCA2041			CAGE CODE 3FKR5		
Outdoor Rated Low PIM N Male to N Male Cable SPO- 500 Coax Using Times Microwave Parts	CAD FILE 06/05/19	SHEET 1 OF 1	SCAL	E N/A	SIZE A	7361